


Palm Beach Palm & Cycad Society

Affiliate of the International Palm Society

Monthly Update

March 2011

FEATURED THIS MONTH: Pseudophoenix sargentii





Pseudophoenix sargentii var. navassana displaying waxy stem and widely spaced leaf scars. (Photo by Charlie Beck)

FRONT COVER: Eight year old *Phoenix sargentii var. navassana* in foreground with slower growing varieties in background. (*Photo by Charlie Beck*)

Palm Beach Palm & Cycad Society 2011 Officers

Betty Ahlborn, President (561) 722-8106

Tom Ramiccio, First Vice President, Sales (561) 582-5915

Marshall Dewey, Second Vice President, Planting

Dale Holton, Third Vice President, Programs (561) 965-6792

Ruth Sallenbach, Secretary (561) 965-5430

Ingrid Dewey, Treasurer

Tom Whisler (561) 627-8328

Brenda Beck, Editor & Historian (561) 963-5511

Appointees

Charles Beck, Librarian
Position Vacant, Web Master
Ruth Lynch, Refreshment Chairman (561) 312-5046
Jeff Hutchinson, Activities & Events Coordinators

VISIT US AT palmbeachpalmcycadsociety.com

INSIDE THIS ISSUE:

Dogg

i age	
4	FEATURED THIS MONTH: Pseudophoenix sargentii
5	A Comparison of Lopping Shears
6	Upcoming meetings
6	Welcome New Members
8	This Month's "Thank You" and Door Prize Winner
9	The Best Palms for South Florida
10	February 26 Garden Tour of Moody Garden
11	Spring Sale Announcement

Opinions expressed and products or recommendations published in this newsletter may not be the opinions or recommendations of the Palm Beach Palm & Cycad Society or its board of directors.

For permission to reproduce any article that appears in this publication, contact the Palm Beach Palm & Cycad Society editor at beck4212@aol.com

3

FEATURED THIS MONTH: Pseudophoenix sargentii by Charlie Beck

Pseudophoenix sargentii is one of Florida's eleven native palms. It is one of our two native palms with a crownshaft. It is easy to distinguish from the other crownshaft palm (Roystonea regia) which is much larger.

Pseudophoenix sargentii is a solitary, monoecious palm. It holds an open crown of pinnate leaves which can measure up to 8 feet long. The stems can grow 25 feet tall and measure up to one foot in diameter. In habitat, it is usually found along the coast in alkaline soil. The fruit is red, hence the common name "cherry palm." Another common name is "Buccaneer Palm." The crownshaft is bluish to graygreen and measures one to two feet long. This palm grows best in full sun

There are two subspecies of *P. sargentii*. Subspecies *sargentii* is native to Florida, Mexico, and Belize. Subspecies *saonae* is native to



the Bahamas, Hispaniola, and Cuba. Subspecies *saonae* is then broken down to two varieties. One of these varieties is *navassana* which is found on Navassa Island located off the coast of Haiti. This variety, *navassana*, is pictured on the front cover and is featured this month.

Why would anyone seek out this particular subspecies and variety? Fast growth is the answer. Also, the undersides of the leaves are silver. *P. sargentii* is notorious for slow growth but this variety is several times faster growing. The large palm on the front cover was planted

(Continued on page 9)

GROWING CONDITIONS IN OUR GARDEN FOR Pseudophoenix sargentii					
Location	4 miles from ocean in suburban Lantana				
Soil	Alkaline soil is best, well drained sand				
Irrigation	³ / ₄ inch applied twice a week				
Fertilization	4 times a year with Palm special analysis				
Light	Full sun				
Micronutrient Deficiencies	None observed				
Insect Damage	None observed				
Hurricane Resistance	Excellent				

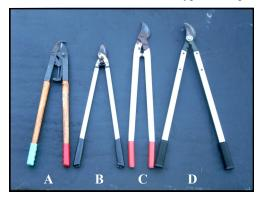
4

A Comparison of Lopping Shears by Charlie Beck

Every palm gardener needs a good pair of lopping shears. Lopping shears are great for pruning reachable desiccated fronds. There are two types of lop-

ping shears – bypass and anvil. The bypass type cuts with an action like scissors. The anvil type shears cut like a bolt cutter where the blade and the anvil come in close contact but never meet.

I have bought many types of lopping shears over the years and would like to share some of my experience. The picture to the right shows four different lopping shears. The cost of these shears vary greatly.



A	Florian Maxi Lopper Anvil Ratchet Cut Retail: \$189 Cut Capacity: 2 inch diameter Length: 28 inches Weight: 3 lb. 8 oz.	С	Felco Model 22 Single Pivot Bypass Cut Retail: \$202 Discount \$131 Cut Capacity: 1.8 inch diameter Length: 33 inches Weight: 4 lb. 6 oz.
В	Village Blacksmith Compound Action Bypass Cut Retail: \$29 Cut Capacity: 1.6 inch diameter Length: 27 inches Weight: 2 lb. 10 oz.	D	Fred Marvin "Garden of Eden" Single Pivot Bypass Cut Retail: \$69 Discount: \$45 Cut Capacity: 2.25 inch diameter Length: 33 inches Weight: 3 lb. 8 oz.

<u>Lopping shear A</u> has a ratchet cut mechanism which greatly increases leverage. You have to repeatedly open and close the handles to complete the cut. When the handles open, they open widely and require a lot of clearance and, therefore, will not work in close quarters. The ratchet anvil system is designed to cut hardwood so it fails to cut springy palm petioles. This lopping shear often binds when cutting hard wood and it is difficult to complete the cut.

(Continued on page 7)

UPCOMING MEETINGS

GENERAL MEETING

Date: Wednesday, March 2, 2011

Time 7:30 p.m.

Location Mounts Botanical Garden

Subject: Jeff Marcus Hawaiian Garden Tour Internet Presentation

EXECUTIVE BOARD MEETING

Date: Wednesday, March 30, 2011

Time: 7:00 p.m.

Location: Ruth Sallenbach's Home

6285 S. Military Trail, Lake Worth

(561) 965-5430

WELCOME NEW MEMBERS

No new members in February

Palm Beach Palm & Cycad Society Membership

Be sure to keep your membership up to date. It will insure that you receive all Palm Beach Palm & Cycad Society communications. Annual membership is \$25 per person per year and membership runs from January 1 to December 31. Membership can be renewed by sending payments to the Society at P.O. Box 21-2228, Royal Palm Beach, FL 33421.

Thank you for your support of the Palm Beach Palm & Cycad Society. We hope to see you at all of our general meetings which take place on the first Wednesday of every month at Mounts Botanical Garden in West Palm Beach. Be sure to watch for information regarding our field trips, special activities, and palm and cycad shows and sales.

(Continued from page 5)

The anvil blade requires precise alignment to operate properly. I do not recommend this lopping shear to the palm gardener.

Lopping shear B is the typical box store offering. It has a bypass blade with a compound pivot mechanism. This compound system

multiplies leverage but is prone to binding and is not as durable as a single pivot. The light weight is a positive feature but the cutting capacity is inadequate to cut through large fronds.

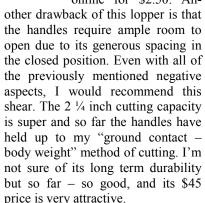
Lopping shear C is considered the king of

professional lopping shears. All replacement parts are available for purchase online. The handles are solid aluminum. It is a heavy pruner but the durability is excellent. I have owned this pruner for 20 years and it still works like new. When I cut through petioles like Coconut and Royals, I wedge one handle on the ground and use my body weight to complete the cut. Another positive feature of this shear is that the handles do not require as much space to open due to close proximity of the handles in the closed position. The hand grips are well attached and are very durable. This is a lopping shear which should last several lifetimes. The only drawback is that the cutting capacity could be a little larger.

Lopping shear D is one I bought recently because I misplaced my Felco in the garden. I didn't

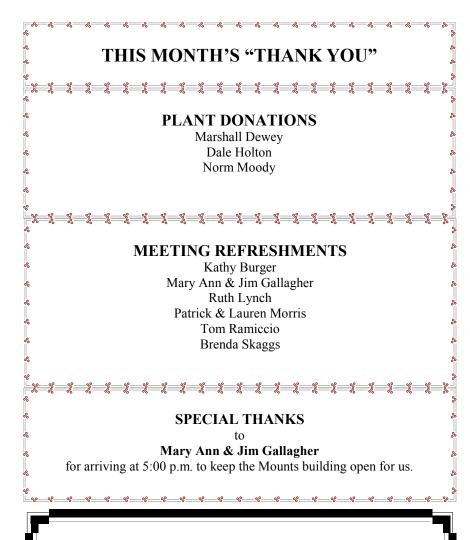
want to spend the \$131 Felco discount price because I know I would eventually find the lost lopping shear. I found this Fred Marvin pruner online for \$45 plus shipping. It has a whopping 2 ½ inch cutting capacity. The handles are hollow aluminum so I am not sure about their long term durability. The hand

grips are a rubber compound and they occasionally slide on the aluminum handles. I've lost the rubber bumper which protects your hands from colliding when closing the handles but replacement bumpers are available online for \$2,50. An-



Lopper D cutting through a Bismarkia





Winner of the February 2nd Door Prize was **Linda Wiringer**who received a Palm Society T-Shirt.

Please share your garden experiences.
Submit your stories and photos to beck4212@aol.com

8

The Best Palms for South Florida by Brenda Beck

At our February 2nd general meeting, Dale Holton discussed how to choose palms that will grow well in South Florida. He suggested that you consider the following before selecting a palm for your garden:

- If a palm's native growing conditions are similar to South Florida, the palm will grow well here. For example, consider if the palm is native to an area that has similar temperature, soil, rainfall, and humidity conditions.
- Choose a palm that will not grow too tall if you have a small garden.
- Generally, soil in our area consists of sand and usually has a high PH level. Choose palms that naturally grow in this type soil.

- A suitable palm should be able handle short extreme temperatures with minimal damage.
- Palms that come from hurricane prone areas will probably remain standing if a hurricane hits our area.
- Finally, consider the palm's availability and price.

Dale reported that many *Coccothrinax* grow well in South Florida. *Coccothrinax* grow naturally in Cuba, the Dominican Republic, Caribbean Isles, the United States, and Mexico. Unfortunately, only a select few are readily available at nurseries here in South Florida.

Dale's presentation included many outstanding photographs of *Coccothrinax* growing both locally and in their native habitat.

(Continued from page 4)

eight years ago. The two smaller *P. sargentii* in the photo are two years younger but exhibit a much slower rate of growth. The larger palm (variety *navassana*) has a stem 4 ½ feet tall and 8 inches in diameter. The smaller specimens are years away from forming a stem. These palms seem to prefer growing in alkaline soil. The stem of variety *navassana* displays an attractive waxy coating and leaf scars are spaced 6 to 7 inches apart indicating this palm's relatively fast growth rate.

All of the varieties of *P. sargentii* are very distinctive so you can't go wrong growing any of them. I would recommend growing these in a location with alkaline soil. Usually concrete home foundations create an alkaline zone close to the house. The medium size of this palm ensures that it will never be out of scale even next to a one story house. It is wind resistant and salt tolerant. It displays showy fruit and a waxy stem. On top of all these advantages – it's native too!

9

GARDEN TOUR

February 26, 2011 9:00 a.m. to Noon

Norm & Ann Moody's Garden 7153 Wilson Road West Palm Beach Join us for a tour this outstanding 5 acre property. Norm & Ann Moody have more than 400 species of palms, approximately 30 species of cycads, hardwood trees, and more than 60 different kinds of edible fruit trees planted in this exquisite garden.

Directions from Southern Boulevard:

South on Jog Road West on Pioneer Road Right at 1st Stop Sign (Cleary Rd.) Left on Wilson Road 3173 is on the left

PLEASE PARK ON THE STREET





PLACE YOUR

Business Card, FOR SALE, Discount Coupon Ad -

\$6 A MONTH OR \$66 A YEAR HALF PAGE—\$20 A MONTH FULL PAGE—\$35 A MONTH

E-mail your ad or any photograph or information you would like included to beck4212@aol.com.
Send your check to:
Palm Beach Palm & Cycad Society c/o Brenda Beck
P.O. Box 21-2228
Royal Palm Beach, FL 33421

(Check must be received prior to print.)

10









NEW LOCATION: Mounts Botanical Garden



LEFT: Dransfieldia micrantha growing in the non-heated Fairchild Tropical Garden rare plant house. This palm was recently named in 2006 and is native to lowland rainforest in New Guinea. Please see the back cover for a close-up of the stem.

(Photo by Charlie Beck)

Palm Beach Palm & Cycad Society P.O. Box 21-2228 Royal Palm Beach, FL 33421

